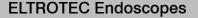


More Precision

Eltrotec // Industrial Endoscopes





Endoscopes from Micro-Epsilon Eltrotec are highly developed optical devices which are specially designed for use in industrial environments. The extensive product range and more than 40 years of experience allow an almost limitless variety of testing tasks. Depending on the application, rigid, flexible or video endoscopes are used.

Rigid Endoscopes

For visual inspection of straight bores or cavities. The high-quality, specially calculated lens systems offer outstanding image reproduction and, with their excellent resolution and brightness, facilitate the inspection of the smallest details. In addition to careful workmanship, high-quality materials such as the stainless steel shaft and specially coated fibers for transporting the light ensure a long service life. Due to the large variety of devices with different diameters, viewing directions and opening angles, a multitude of applications can be realized. The MKF-D is unique due to its manually swiveling prism head with which the most diverse directions of view can be set as desired. The endoscopes are repair-friendly. By combining with light sources, cameras etc. from our extensive product range, a simple rigid endoscope can be transformed into a rigid video endoscope.

Flexible Endoscopes

Ideal for tight radii, curved components or places that are difficult to access. The flexible endoscopes from Micro-Epsilon Eltrotec are available in different versions.

On the one hand, endoscopes with highly flexible probes with manually controlled probe tip angulation. The angular position can be fixed with a locking brake. The probe is very robust and waterproof due to the protective sheathing made of stainless tungsten braiding.


On the other hand, the smallest flexible fiber-optic endoscopes from 0.5 mm. The quartz fibers are protected in a sliding vinyl tube. The endoscopes can be customized in focus, probe length and opening angle and are easy to repair. In all systems, the image and light transmission takes place via individual, specially arranged fibers. Each fiber transmits one pixel from the lens to the eyepiece. By combining with light sources, cameras etc. from our extensive product range, a flexible endoscope can be transformed into a rigid video endoscope.

Video Endoscopes

Ideal combination of highly flexible probes with the possibility to store images and videos directly or to evaluate the results directly worldwide via Wi-Fi Live Stream. With a modern modular system, an extensive selection of probes with different diameters and working lengths as well as camera and light technologies can be combined in the best possible way. The continuously manually adjustable probe tip deflection can be perfectly fixed in the desired position. The software has numerous functions and can be operated intuitively via the touch display. Accessories such as interchangeable lenses, the adjustment of the working distance, an extremely short probe head or the possibility of simultaneous 0° as well as 90° vision characterize the systems.







Contents









Rigid Endoscopes - Eltrotec Borescopes

- Premium Endoscopes: SKF-D......Page 4 5
 Endoscopes with Swing Prism: MKF-D.....Page 6 7
 360° All-Round View in One Workflow: PanoramascopePage 8 9
 Rigid Standard Endoscopes: Top-Line ProPage 10 11
- Flexible Miniature Endoscopes: ME Page 12 13

Flexible Endoscopes - ELTROTEC Flex

Flexible Micro Endoscope: MTFSPa	je	14 - 15
Top-Line Flexible Endoscopes: Flexible ProPa	je	16 - 17

Video Endoscopes - Eltrotec Video

Fully Integrated Video Endoscope System: iRIS PRO Page 18 - 21

Accessories

Light Sources	. Page	22 - 23
Fiber Optics / Adapter	. Page	24
Camera-Monitor System for Mobile Use	. Page	25
Cameras / Monitors	. Page	26 - 27

Technical Information

Definition of Terms Page 28 - 31







4

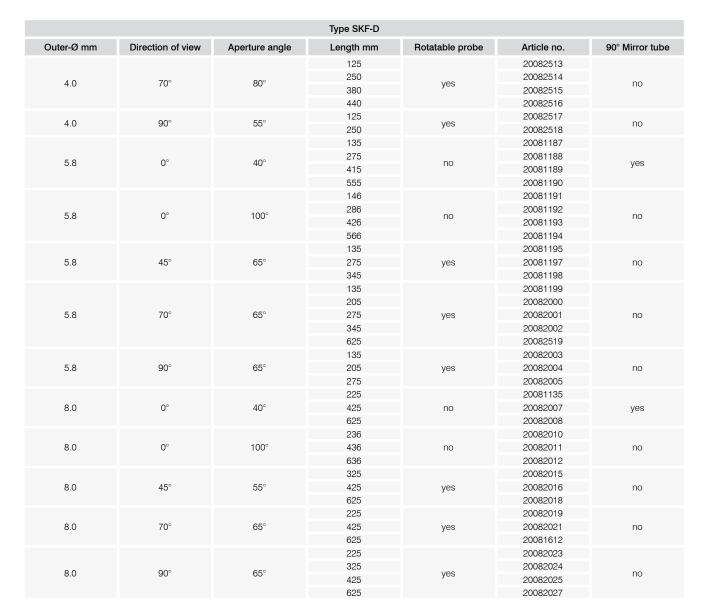
ELTROTEC SKF-D



- Ø from 1 mm to 8 mm
- Perfect optical system
- Optimized light conductors for excellent image brightness
- External focus ring for diopter adjustment
- Rotatable probe

High quality lens systems provide clear and sharp images with perfect resolution. From the variety of different viewing directions and opening angles, you can choose the most suitable model of the SKF-D series for your application. On models with lateral viewing direction the probe can be rotated. Thus the position of the internal part to be tested is irrelevant. Due to the offset focus ring and the possibility to unscrew the eye funnel, the endoscopes are ideally suited for use with a camera. The object is illuminated by an external light source

Type SKF-D						
Outer-Ø mm	Direction of view	Aperture angle	Length mm	Rotatable probe	Article no.	90° Mirror tube
1.0	00	500	60	no	20812408	yes
1.0	0°	50°	90	no	20812474	yes
4 7	0°	40°	110	no	20812476	yes
1.7	Ū ²	50°	153	no	20812478	yes
1.9	0°	70°	70	no	20082497	yes
1.9	0	70	175	no	20082521	yes
			125	no	20081160	yes
2.8	0°	40°	254	no	20081161	yes
			383	no	20081162	yes
			125		20081163	
2.8	0°	90°	250	no	20081164	no
			380			20081165
			125		20082498	
2.8	30°	80°	250	yes	20082499	no
			380		20082500	
			125		20082502	
2.8	70°	70°	250	yes	20082503	no
			380		20082504	
4.0	00	109	245		20081173	
	0° 40°	U	370	no	20081174	yes
			125		20082505	
4.0	0°	90°	250	22	20082506	20
4.0	Ū ²	90-	380	no	20082507	no
			440		20082508	
			125		20082509	
4.0	208	100%	250	1/00	20082510	20
4.0	30°	100°	380	yes	20082511	no
			440		20082512	



Mirror tubes for standard endoscopes

Deflection 90°

Rotatable stainless steel tube - 360°

Mirror in the form of a prism

Outer-Ø mm	Deflection	Article no. mirror tube	for Endoscope-Ø mm	for Length mm	Article no. endoscope
1.2	90°	20822409	1.0	60	20812408
1.2	90	20822475	1.0	90	20812474
2.0	90°	20822477	1.7	110	20812476
2.0	90	20822479	1.7	153	20812478
		20092055	2.8	125	20081160
3.05	90°	20092056		254	20081161
		20092057		383	20081162
4.5	90°	20092059	4.0	245	20081173
4.0		20092060	4.0	370	20081174
	90°	20092061		135	20081187
6.3		20092062	5.8	275	20081188
0.5		20092063	5.0	415	20081189
		20092064		555	20081190
		20092065		225	20081135
8.5	90° 20092	20092066	8.0	425	20082007
		20092067		625	20082008

6

ELTROTEC MKF-D



- Ø 6, 8 and 9 mm

- Continuously swiveling lens from -7° to 133°
- Perfect optical system
- Optimized light conductors for excellent image brightness
- External focus ring for diopter adjustment
- Probe rotatable by 370°

The Eltrotec MKF-D is unique thanks to its continuously swiveling lens from -7° to 133°. The entire region in front of the endoscope can be inspected by moving the prism. With the 370° rotatable probe no detail remains hidden.

High quality lens systems provide clear and sharp images with perfect resolution. Due to the offset focus ring and the possibility to unscrew the eye funnel, the endoscopes are ideally suited for use with a camera. The object is illuminated by an external light source.

Operating conditions:

Temperature in air:

- Endoscope probe: -20 $^\circ C$ to +100 $^\circ C$
- Entire endoscope: -20 °C to +50 °C
- Pressure resistance in air: up to 2 bar
- Resistance to liquids: The endoscope probe may be immersed in the following liquids for a short time: water, saline solution (5 %), kerosene, gasoline, diesel, 70 % alcohol
- Humidity: up to 95 % at 40° (non-condensing)

Application examples:




Oil filter



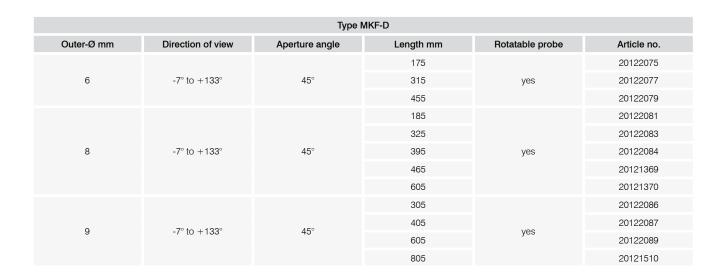
Inspecting a weld seam



Checking brake cylinder for burrs

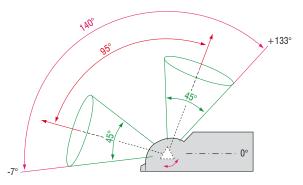



Slip ring





Swing prism of the MKF-D







8

Eltrotec Panoramascope



- Ø 6 mm and 11 mm
- Lengths: 80 mm to 400 mm
- Exchangeable panorama lens
- External focus ring
- Stainless steel design
- 360° all-round view

Time-saving inspection of hollow bodies due to 360° all-round view in one workflow A special feature of the Micro-Epsilon Eltrotec Panoramascope is the drop-shaped 360° quartz glass lens. This lens records the surface image of a cylindrical bore and transfers this image to the eyepiece via an optical system.

A large number of illuminating fibers ensures optimal illumination, allowing for short exposure times when using image processing software.

The user can choose between different C-/ CS-mount lenses.

Features:

- Outer diameter: 6 and 11 mm
- External focus ring
- Stainless steel design
- 360° all-round view
- Focal range: 2 mm to ∞
- Repair-friendly due to exchangeable panorama lens

Operating conditions:

- Temperature in air:
 - Endoscope probe: Ø 11 mm: -20 to +100 °C
 - Ø 6 mm: -20 to +70 °C
 - Entire endoscope: -20 °C to +50 °C
- The endoscope is splash-proof and the panorama lens is exchangeable

Applications

- Sleeves/fittings
- Brake cylinder
- Connecting rod
- Piston
- Punctures
- (Ball) bearing

Typical surface defects

- Blowholes
- Burrs
- Cracks
- Contamination
- Damage
- Porosity
- Coating
- Edge breakouts

Application examples:



Burr inspection



Quality control





Checking for burrs

Casting defects

Model	Eltrotec Panoramascope				
Outer-Ø	6 mm 11 mm				
Length	80 / 130 / 180 / 230 / 280 mm ±10 mm 160 / 240 / 320 / 400 mm ±10 mm				
Image resolution	depending on camera > 0.05 mm				
Aperture angle	approx. 90°				
Direction of view	approx. 90°				
Focal range	2 mm to ∞				
Impermeability	Endoscope is splash-proof and the panorama lens is exchangeable				
Illumination	Fiber optic connector for external light source				
Temperature resistance	-20 °C to +70 °C	-20 °C to +100 °C			

Outer-Ø mm	Length mm	Article no.	Outer-Ø mm
	80	20062322	
	130	20062315	11
6	180	20062317	
	230	20062314	
	280	20062316	
Accessories		Article no.	Accessories
EL 1/3 1800 MEP/S fiber opt	ics	20712529	EL 1/6 1800 MEP/S fib
Panorama lens with reflector		20062530	Panorama lens with re
Panorama lens without reflect	ctor	20062334	Panorama lens withou

11	240	20062289
11	320	20062306
	400	20062307
Accessories		Article no.


160

Length mm

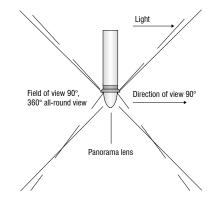
Article no.

20062305

EL 1/6 1800 MEP/S fiber optics	20712291
Panorama lens with reflector	20062531
Panorama lens without reflector	20062235







Accessories	Article no.
Eltrotec Endolight FOT LED 3000 light source	20912166
TV lens zoom with quick release (f: 18 - 35 mm), C-mount	20962209
TV lens with fixed focal length (f: 35 mm), C-mount	20962501
TV lens with fixed focal length (f: 28 mm), C-mount	20962502



Eltrotec Endolight FOT LED



Fiber optics



Lens

9



Top-line Pro endoscopes are highly sophisticated endoscopy devices.

A stepped focus ring and an optimized fiberoptic connection ensure the best possible light output. This makes the endoscopes ideally suited for use with a camera.

Mirror tubes and robust metal cases are available as accessories. The object is illuminated by an external light source.

The Top-Line Pro endoscopes are optionally available with a temperature resistance of up to +300 °C.

Operating conditions:

- Temperature in air: Endoscope probe: -20 °C to +120 °C Complete endoscope: -20 °C to +50 °C
- Pressure resistance in air: up to 5 bar
- Resistance to liquids:

The endoscope probe may be immersed in the following liquids for a short time: water, saline solution (5 %), kerosene, gasoline, diesel, 70 % alcohol

 Humidity: up to 95 % at 40° (non-condensing)

ELTROTEC Top-Line Pro

- Ø 1.85 mm to 7.2 mm
- Lengths: 80 mm to 940 mm
- Focal range from 2 mm to ∞
- Optimized fiber-optic connector and external focus ring for adjusting of diopter
- Optionally with temperature resistance up to +300 °C

Application examples:



Catalytic converter inspection



Bearing inspection





Fiber optic connector

Top-Line Pro Endoscope

Type Top-Line Pro	Outer-Ø mm	Direction of view	Aperture angle	Length mm	Article no.
				80	20752184
ProMicroslim	1.85	0°	40°	120	20752221
				178	20752222
	2.4	0°	42°	102	20751409
	2.4	0	42	185	20751481
ProSuperslim				265	20752224
	2.8	0°	42°	350	20752225
				435	20752184 20752221 20752222 20751409 20751481 20752224 20752226 20752205 20752205 20752205 20752202 20752202 20752230 20752231 20752231 20752232 20752233 20752233 20752234 20752234
				50	20752205
				180	20752195
ProSlim	4.2	0°	42°	305	20752202
				435	20752230
				560	20752215
				180	20752231
ProHardy	6.35	0°	50°	305	20752232
Tonardy	0.00	0	50	435	20752233
				560	20752234
ProSuperHardy	7.2	0°	50°	711	20752194
посиренталиу	1.2	0	50	940	20752191


Mirror tubes for Eltrotec Pro Endoscopes

Direction of view 90°

Rotatable stainless steel tube - 360°

Mirror in the form of a prism

Outer-Ø mm



		20751389		80	20752184
2.2	90°	90° 20752096 1.85	1.85	120	20752221
		20752223		178	20752222
2.77	90°	20751392	2.4	102	20751409
2.11	90	20751393	2.4	185	20751481
		20752227		265	20752224
3.8	90°	20752228	2.8	350	20752225
		20752229		435	20752226
		20752236		50	20752205
		20750838		180	20752195
4.8	90° 20751091 4.2 20751397	4.2	305	20752202	
		20751397		435	20752230
		20751765		560	20752215
		20751401		180	20752231
8.0	90°	20751402	6.35	305	20752232
0.0	90	20751143	0.50	435	20752233
		20752235		560	20752234
8.0	90°	20752193	7.2	711	20752194
0.0	90	20752192	1.2	940	20752191

ELTROTEC ME



- Ø 0.9 mm to 2.0 mm
- Lengths: 20 mm to 450 mm
- High quality quartz fibers
- Focusable from 1 mm to ∞
- Easily pliable high break resistance provides robustness
- External focus ring for diopter adjustment

The miniature Eltrotec ME endoscope is ideally suited for the inspection of miniature components and channels in the field of microelectronics and precision engineering.

High-quality quartz fibers are used for image transmission, so the ME can be bent easily without damage. This ensures a long service life especially for smallest diameters in long lengths. The image quality is comparable to that of all conventional lens systems. The protruding knurls present another advantage. One is used to adjust the focus and the other to adjust the focus. A special adaptation to your component is possible.

Objects are illuminated by an external light source from the accessory range. The endoscopes can optionally be connected to a camera system.

Operating conditions:

- Temperature in air: Endoscope probe: -20 °C to +60 °C Complete endoscope: -20 °C to +50 °C
 Pressure resistance in air: up to 5 bar
- Resistance to liquids:

The endoscope probe may be immersed in the following liquids for a short time: water, saline solution (5 %), kerosene, gasoline, diesel, 70 % alcohol

 Humidity: up to 95 % at 40° (non-condensing)

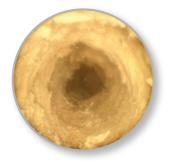
Application examples:



Deposits in pipe



Gear wheel



Deposits in pipe

Туре МЕ						
Outer-Ø mm	Direction of view	Aperture angle	Resolution	Length mm	Article no.	
				20	20531943	
				60	20531944	
0.9 - 1.3	0°	50°	10,000	100	20531945	
				140	20531946	
				180	20531947	
				20	20531948	
				60	20531949	
				100	20531950	
				140	20531951	
				180	20531952	
1.4 - 2.0	0°	70°	10,000	220	20531953	
				260	20531954	
				300	20531955	
				350	20531956	
				400	20531957	
				450	20531958	
					20	20530958
				60	20531959	
				100	20531960	
			140	20531961		
				180	20530308	
1.4 - 2.0	0°	0° 60°	30,000	220	20531962	
				260	20531963	
				300	20531964	
				350	20531965	
				400	20531966	
				450	20531967	
				20	20531968	
				60	20531969	
				100	20531970	
				140	20531971	
				180	20530372	
1.5 - 2.0	90°	70°	10,000	220	20531973	
				260	20531974	
				300	20531975	
				350	20531976	
				400	20531977	
				450	20531978	

All endoscopes available with outer-Ø in increments of 0.1mm

Accessories				
Article		Article no.		
Fiber optics	Length: 1500 mm, in PVC tube with FOT connection	20541980		
90° mirror tube, up to ø 1.3 mm	rotatable, outer- $ø = endoscope + 0.2 mm$	20541979		
90° mirror tube, from ø 1.4 mm	rotatable, outer- $ø = endoscope + 0.3 mm$	20540309		

13





- Ø 0.5 mm to 2.5 mm

- Lengths: 500 mm to 15,000 mm
- Aperture angle up to 100°
- High quality quartz fibers
- Pliable high break resistance provides robustness
- External focus ring for diopter adjustment
- Custom adaption possible

Eltrotec Flex MTFS fiber-optical endoscopes are extremely small, flexible and serve as valuable tools and inspection devices in many areas of quality assurance. Despite their extremely small outer diameter, the flexible micro endoscopes are high-quality instruments with good image sharpness, true color reproduction and a resolution of up to 30,000 pixels, suitable for the inspection of miniature components and channels in microelectronics, precision engineering and research.

Objects are illuminated by an external light source from our accessory range. The endoscopes can optionally be connected to a camera system.

Operating conditions:

- Temperature in air: Endoscope probe: -20 °C to +60 °C Complete endoscope: -20 °C to +50 °C
- Pressure resistance in air: up to 5 bar
 Resistance to liquids:

The endoscope probe may be immersed in the following liquids for a short time: water, saline solution (5 %), kerosene, gasoline, diesel, 70 % alcohol

 Humidity: up to 95 % at 40° (non-condensing)

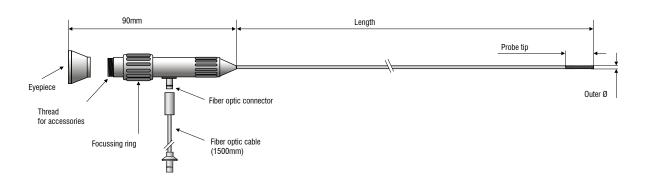
Application examples:







Inspecting soldered joints



Model MTFS	050	075	100	150	200	250
Outer-Ø	0.5 mm	0.75 mm	1.0 mm	1.5 mm	2.0 mm	2.5 mm
Length		0.5 / 1.0 /	1.5 / 2.0 m		2/3/4/5 m	2/5/10/15 m
Resolution	4000 pixels	6000 pixels	10,000 pixels		30,000 pixels	
Direction of view			direct	view 0°		
Aperture angle approx.		70°		60°	7	0°
Focal range	3 to 50 mm			10 mm to ∞		
Diopter compensation	adjustable					
Min. bending radius	10 mm 15 mm 30 mm			50 mm	60 mm	80 mm
Rigid part max.	5 mm 5 mm 6 mm			7 mm	10 mm	12 mm
Illumination	separate or permanently connected fiber optics with a length of 1500 mm for external light source					
Camera and TV connection	eyepiece equipped for the attachment of a corresponding adapter					
Temperature resistance			up to	60 °C		

Outer-Ø mm	Length mm	Direction of view	Article no.
0.5	500	0°	20560930
0.5	1000	0°	20561733
0.5	1500	0°	20561734
0.5	2000	0°	20561880
0.75	500	0°	20561004
0.75	1000	0°	20560321
0.75	1500	0°	20561732
0.75	2000	0°	20560939
1.0	500	0°	20560854
1.0	1000	0°	20560322
1.0	1500	0°	20561731
1.0	2000	0°	20560895
1.5	500	0°	20561000
1.5	1000	0°	20561589
1.5	1500	0°	20561584
1.5	2000	0°	20560896
2.0	500	0°	20561985
2.0	1000	0°	20561986
2.0	1500	0°	20561987
2.0	2000	0°	20561988
2.0	3000	0°	20561989
2.0	4000	0°	20561990
2.0	5000	0°	20561827
2.5	500	0°	20560336
2.5	1000	0°	20561983
2.5	1500	0°	20561984
2.5	2000	0°	20561689
2.5	5000	0°	20561826
2.5	10,000	0°	20561981
2.5	15,000	0°	20561982

Endoscopes with external $\ensuremath{\textit{\varnothing}}$ up to 2.0 mm with permanently connected fiber optics

Accessories:	Article no.
Fiber optic cable for MTFS (1500 mm, Ø 2 mm fiber cross section)	20560670
Mirror head, d=1.4 mm, direction of view 90°	20560897
Mirror head, d=1.9 mm, direction of view 90°	20560898
Mirror head, d=2.4 mm, direction of view 90°	20561413

ELTROTEC Flexible Pro



- Ø 2.5 mm to 5 mm
- Lengths: 700 mm to 1200 mm
- Resolution up to 18,000 pixels
- Probe tips can be angled on 2 sides
- Complete set in a handy case
- External focus ring for diopter adjustment

Flexible Top-Line endoscopes are ideal for narrow radii, curved components or hard-toreach places, as the probe is very flexible. The probe tip deflection is controlled manually. The angular position can be fixed with a parking brake. The probe is very robust with the protective sheathing made of stainless tungsten braiding.

A mirror or prism head is optionally available from a diameter of 3.3 mm. The endoscopes can be operated independently of the mains with a hand lamp or with an external light source. The connection to a camera system is possible.

Operating conditions:

- Temperature in air: Endoscope probe: -20 °C to +60 °C Complete endoscope: -20 °C to +50 °C
- Pressure resistance in air: up to 5 bar
- Resistance to liquids: The endoscope probe may be immersed in the following liquids for a short time: water, saline solution (5 %), kerosene, gasoline,
- diesel, 70 % alcohol Humidity: up to 95 % at 40° (non-condensing)

Complete set:

- Top-Line flexible endoscope
- 90° mirror head (with Flexible Pro ø 5 mm, optional 90° prism head)
- SuperNova LED
- Robust aluminum case
- Li-Ion battery with charging device



Application examples:



Position of a screw



Position check

Top-Line	Flexible Pro				
Outer-Ø	2.5 mm	2.5 mm	3.3 mm	4 mm	5 mm*
Length	700 mm	1200 mm		850 mm	
Resolution	7,000	7,000 pixels 18,000 pixels			
Direction of view	0° /	0° / 90° 0°			
Aperture angle	60	60° 45°			
Focal range		5 mm to ∞			
Mirror head		- 90° mirror hea			90° mirror head
Probe tip angle (articulation)		2 times, 120° each			
Bending radius	35 mm	35 mm 35 mm 40 mm			
Temperature resistance	$\leq 60^{\circ}$				
Part number	20751770	20751771	20751886	20751893	20751639
*90° prism head available					

Accessories	Article no.
90° mirror head for Flexible Pro, only with ø 5 mm	20751641
90° prism head for Flexible Pro, only with ø 5mm	20751678



90° mirror head



90° prism head (optional)



SuperNova LED hand light source



Information about other flexible endoscopes with numerous different diameters can be received on request.

Please contact us - we will advise you on the selection of the optimal solution tailored to your needs.

18 Fully Integrated and Compact Video Endoscope System





- Ø 2.4 mm to 8 mm
- Short probe head
- Compact video endoscope system as modular system
- Resolution up to 18,000 pixels
- Wi-Fi Live Stream
- 0° and 90° view at a glance

The compact video endoscope systems from Micro-Epsilon Eltrotec present the optimum solution for your mobile application.

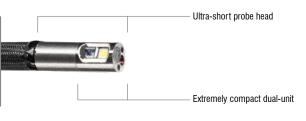
The modular system has a wide range of probes with different diameters and working lengths as well as camera and light technologies. This results in a huge spectrum of configuration possibilities.

The perfect solution for your application is always possible!

The PRO SERIES allows infinite variations. Choose a compact device for your specific application. Or put together the right system for different areas of application and expand it as required.

DUAL VIEW

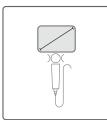
 0° and 90° view simultaneously from 4 mm diameter



90°



The laterally installed 90° camera is located directly at the distal end. This directly enables dual vision without delay. The distal end is extremely short due to the compact design and thus provides the best possible navigation characteristics.




7" touch display





Wi-Fi Live Stream



USB Auto synchronization

USB Analog Video OUT

EIOS software

The most important technical features of video endoscope systems at a glance. Please contact us - we will advise you on the selection of the optimal system.

Monitor

Model		Monitor for iRIS X PRO / iRIS X PRO / iCAPTURE PRO		
Display size (diagonal)		7.0"		
Display type		TFT/color display with touchscreen		
Resolution		1024 x 600 pixels		
User interface		EIOS Endoscopic Imaging Operation System		
Menu operation		on-screen menu		
Settings		Camera control, inversion, zoom, full-screen mode (switchable), storage location, file manager, resolution, logo, Auto timeout, date, time		
Text comments		integrated text-overlay generator		
Languages		German, English, French, Spanish, Italian, Russian, Chinese		
Interfaces		USB, data can be forwarded "wireless"; 8-PIN interface for probe connection; power supply: 12 V power supply unit		
Power supply	primary	replaceable Li-lon battery included		
Fower supply	secondary	12 V power supply unit		
	Video format	MPEG4 (.avi) (with time and date stamp)		
Documentation	Image format	BMP (.bmp), JPEG (.jpg), PNG (.png) (with time and date stamp)		
	Storage	internal memory 16 GB/USB (16 GB included)		
Image analysis	Method	comparative, optical measurement		
	Model	high power LED with fiber optics or LED on the TIP approx. 6500 k		
Illumination	Light setting	three-stage		
	Service life	approx. 5000 h		
	Ergonomics	\pm 90° rotatable display or \pm 90° rotatable stand		
	Dimensions (H x W)	187 mm x 129 mm, diagonal 104 mm		
	Weight	1.28 kg		
Other	Housing	robust PU with full rubber protection		
data	Operating temperature (system)	-25 °C to +46 °C		
	Storage temperature	-25 °C to +60 °C		
	Humidity	max. 95% - non-condensing		
	Protection class	IP54		

Probes - permanently connected to the monitor or separately combinable in different diameters

Diameter mm	2.4; 3; 4; 6; 8			
Length m	Ø 2.4 mm 1.0 to 2.0; Ø 3.0 mm 1.0 to 2.0; Ø 4.0 mm 1.5 to 4.0; Ø 6 + 8 mm 1.5 to 10.0			
Angular deflection by means of tactile control	Ø 2.4 + 3.0 mm 2-fold; from Ø 4.0 mm 2-fold and 4-fold			
Camera sensor	high resolution Super HAD / CCD image sensor or AIT Advance Image Sensor			
Probe	robust braided tungsten			
Direction of view	0° / 90° selectable			
Aperture angle	90°			
Dual probe	from Ø 4.0 mm			
Side view adapter	from Ø 4.0 mm depending on the version			
Interchangeable lenses	from Ø 6.0 mm depending on the version			
Weight	approx. 300 g depending on length and diameter			
Operating temperature (probe):	140 ℃ max. 5 minutes -25 ℃ to +80 ℃			
Storage temperature	-25 °C to +60 °C			
Humidity	max. 95 % - non-condensing			
Water tightness	up to 1 bar - 10.2 m H20			
Resistance	Probe can be immersed for a short time in salt solutions (5%), kerosene, petrol, diesel, alcohol (50%)			
Protection class	IP67			

Interchangeable lenses

9

360° swivel monitor

Compact

Shock-proof

Splash-proof

Configure your System:

- COMPACT

iRIS X PRO/ iRIS 7 PRO Video endoscopic system





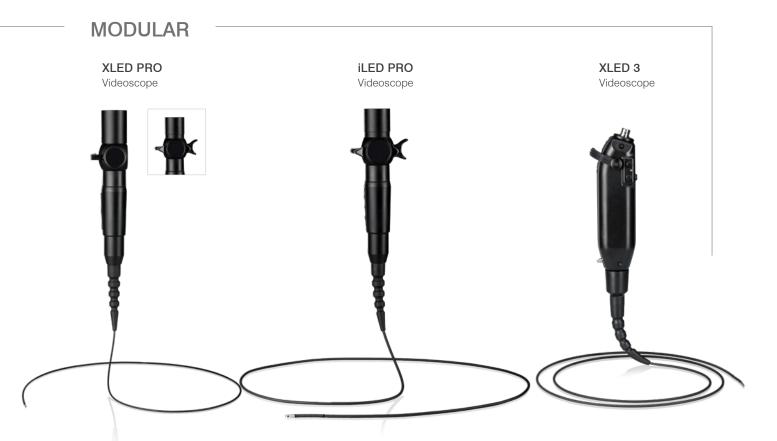
- 2-fold/ 4-fold angulation
- = 2.4 | 3.0 | 4.0 | 6.0 | 8.0 mm probe diameter
- Digital sensor / full-frame sensor
- Interchangeable lenses
- DUAL PROBE option

The ICAPTURE PRO can be combined and connected with all PRO video probes as well as all rigid and fiber-optic Eltrotec endoscopes in conjunction with the CUBECAM PRO. Alternatively, the endoscopes can be used with the HDMI PRO Box or the HDMI ZOOM Box with a separate monitor.

Interchangeable Probes

- 2-old / 4-fold angulation
- 2.4 mm/ 3.0 mm / 4.0 mm/ 6.0 mm/ 8.0 mm probe diameter
- Digital sensor / Full-frame sensor
- DUAL PROBE option/ interchangeable lenses

Probe diameter O 2.4 mm O 3 mm O 4 mm O 6 mm 8 mm Working lengths 1 m - 15 m

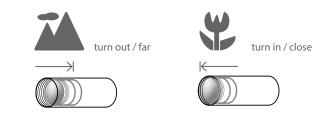


Interchangeable Lenses

For different conditions (6 and 8 mm probe diameter)



SMART-FOCUS Close and Far Focus by Turning the Lens







High Performance LED Light Source Eltrotec Endolight FOT LED

- Robust, long-life and energy-efficient light source
- Quiet fan
- Brightness is continuously adjustable, selected setting is retained after a restart
- Automatic LED switch-off when fiber optics is removed
- Different filters available
- Electronic shutter feature
- Easily configurable settings (brightness, shutter/strobe parameters)
- Control via USB and foot switch

Model	ELTROTEC Endolight FOT LED 3000	ELTROTEC Endolight FOT LED 5100	
	-	-	
Part number	20912166	20912342	
Light source	high-power	LED (white)	
Light power	max. 65 W	max. 100 W	
Brightness	approx. 640 lm with fiber Ø 8x1000 mm	approx. 1200 lm with fiber Ø 8x1000 mm	
Color temperature	5,800 K ± 5 %	6,500 K ± 5 %	
Service life	up to max	. 30,000 h*	
Brightness control	continuously u	up to 0 - 100 %	
Cooling	axia	l fan	
Display	LCD graphics display for operating display and menu functions		
Fiber optics adapter Ø	15 mm		
Interface	USB port for control from PC; ESD/DC socket, mono jack 2.5 mm for foot switch		
Dimensions (W x D x H)	170 x 205 x 98 mm		
Housing	robust metal housing; vertical positioning is possible, stackable		
Weight	approx. 3800 g (without power supply unit)		
Power supply	100 - 240 \	/ / 50/60 Hz	
Power supply	12 VDC, 5420 mA 12 VDC, 4100 mA		
Operating temperature	10 °C to 40 °C, max. 80% relative humidity, max. 2000 m (MASL)		
Storage temperature	-25 °C up to 70 °C, max. 80% relative humidity (non-condensing)		
Protection class	2		
Conformity	CE (EMC Directive 2004/108/EC), RoHS		
*700/ - (the the induction			

*70% of the output brightness

ELTROTEC Endolight FOT LED without Fan

- Continuous brightness adjustment
- No fan (no vibrations, stability)
- Suitable for heavily polluted air (no air turbulences), low noise requirements and applications requiring absence of vibrations
- ESD socket for external accessories

Model	ELTROTEC Endolight FOT LED without fan
Part number	20912161
Light source	high-power LED (white)
Light power	22 W
Brightness	approx. 335 lm
Color temperature	5,500 K
Service life	up to max. 50,000 h*
Brightness control	continuously variable due to rotary potentiometer
Cooling	fan-less due to convection
Control display	LED
Fiber optics adapter Ø	15 mm
Interface	none
Dimensions (W x D x H)	110 x 180 x 96 mm
Housing	robust metal housing
Weight	approx. 2500 g without power supply unit
Power supply	100 - 240 V / 50/60 Hz
Power supply	24 VDC ± 5 %, 1000 mA
Operating temperature	10 °C to 40 °C, max. 80% relative humidity, max. 2000 m (MASL)
Storage temperature	-25 °C to 70 °C, max. 80% relative humidity (non-condensing)
Protection class	3
Conformity	CE (EMC Directive 89/336/EEC), RoHS





*depending on the ambient temperature, room humidity and the intensity set

Hand Light Sources

- Network-independent operation for mobile applications
- Easily screwed onto the endoscope with ACMI-/Wolf connector

Model	ELTROTEC LED Hand light source	ELTROTEC SuperNova LED Hand light source	
Part number	20751761	20752271	
Light source	LED (white)	LED (white)	
Brightness	approx. 225 lm	approx. 320 lm	
Color temperature	5000 K	5200 K	
Service life	up to max. 50,000 h*	up to max. 50,000 h*	
Brightness control	continuously adjustable with mechanical aperture	continuously adjustable with mechanical aperture	
Dimensions	165 x 25 mm (L x Ø)	150 x 34 mm (L x Ø)	
Housing	robust metal housing with ribbed handle		
Weight	approx. 117 g with batteries	approx. 148 g with Li-ion battery	
Battery life time	approx. 6 hours (AA batteries)	approx. 2.5 hours	
Battery charging time	-	approx. 3.5 hours	
Battery charger Supply voltage	-	90 - 250 VAC / 50 - 60 Hz	
Operating temperature	10 °C to 40 °C, max. 80% relative	e humidity, max. 2000 m (MASL)	
Storage temperature	-15 °C to 60 °C, max. 80 % relative humidity (non-condensing)		
Protection class	IPX4	IPX4	
Replacement charging station	-	20752285	
Spare accumulator	-	20752286	
*depending on the light intensity set			



LED hand-held light source



SuperNova LED hand light source

24 Accessories

Fiber Optics for Light Sources

Type EL 1/4 1800 MEP/S

- Glass fibers with a high packing fraction
- Total fiber bundle 4 mm /1800 mm long
- Metal protective tube with PVC coating

Liquid fiber optic cable type FL 1/4 1800

- Greater bending radii than glass fiber lighting cables
- Lighting bundle Ø 4 mm
- Metal protective tube with PVC coating

Article	Article no.
Fiber optics EL 1/4 1800 MEP with Lemo 1 adapter	20710831
Fiber optics EL 1/4 1800 MEP/S with universal adapter	20711767
Liquid light conductor FL 1/4 1800 MEP with Lemo 1 adapter	20710446
Liquid light conductor FL 1/4 1800 MEP/S incl. universal adapter	20711803
Adapter Lemo 1 to fiber optics	21061030
Adapter Lemo 2 to fiber optics	21061063


Camera Adapter

C-mount TV lens with quick release	Article no.
ELTROTEC TV lens Vario-Zoom f: 15 - 35 mm	20962401
ELTROTEC TV lens Fzoom f: 25 - 40 mm	20961001
ELTROTEC TV lens Focus/zoom f: 18 - 35 mm	20962209
ELTROTEC TV lens f: 14 mm HD	20962397
ELTROTEC lens VC 20	20751998
ELTROTEC lens VC 25	20751488
ELTROTEC lens VC 35	20751225
C-mount TV lens with screw-threaded lens	Article no.
ELTROTEC TV lens type f: 40 mm	20962437
ELTROTEC TV lens type f: 28 mm	20962471
ELTROTEC TV-lens f: 35 mm, M14x1	20962501
ELTROTEC TV lens type f: 28 mm, M14x1	20962502
Angled eyepiece / 90° AE9003	Article no.
Attachable to all endoscope eyepieces of the Top-Line series with ø 32 mm eyepiece	20751227

Fiber-Optic Lighting Units Eltrotec Components for Visual Inspections

Fiber optic lighting units are used to facilitate the static illumination of objects. A range of attachments enables inaccessible objects to be accessed and illuminated. Light source, fiber optic cable and attachment produce an effective lighting unit.

Fiber optic cable*	Article no.
Fiber optic cable, UL1 - 1200	20710424
Fiber optic cable, UL1 - 1800	20710425
tion and a local state of the DVO and the state of the st	



Rigid probe*	Article no.
Straight model, UST/A	21060435
Slightly angled, UST/C	21060436
Angled at 90°, UST/B, r=10 mm	21060547
* attachable to UL fiber optics, length 150 mm, outer ø 3 mm, bundle ø 2 mm for th	he illumination of drill holes.

* attachable to UL fiber optics, length 150 mm, outer ø 3 mm, bundle ø 2 mm for the illumination of drill holes, specially for tool making



Fiber optic cable EL









ELTROTEC Analog Color Camera - CUBECAM PRO

Upgrading rigid and flexible endoscopes to video endoscopes

Use only with the ELTROTEC iCapture Monitor

Model	CUBECAM PRO
Part number	27.900.17.PRO
Image sensor	1/3" CCD
Resolution	752 x 582 pixels
Horizontal resolution	>428 lines
Color	Bayer pattern
Shutter speed	auto (1/50 s to 1/10,000 s)
Images per second	50
White balance	automatic
Lens connection	C-Mount
Interface	Video output 8-pin
Power supply	12 VDC (via iCapture Monitor)
Dimensions (L x W x D)	47mm x 47mm x 55mm
Weight	85 g
Operating temperature	0 °C to +50 °C
Storage temperature	-20 °C to +60 °C
Connection cables	L 1800 mm





Documentation Unit ELTROTEC iCapture PRO Monitor

Upgrading rigid and flexible endoscopes to video endoscopes

Use only with analog "CUBECAM PRO" color CCD cameras

Model		Monitor for iRIS X PRO / iRIS X PRO / iCAPTURE PRO
Part number		27.900.31.PRO
Display size (diag	jonal)	7.0"
Display type		TFT/color display with touchscreen
Resolution		1024 x 600 pixels
User interface		EIOS Endoscopic Imaging Operation System
Menu operation		on-screen menu
Settings		Camera control, inversion, zoom, full-screen mode (switchable), storage location, file manager, resolution, logo, Auto timeout, date, time
Text comments		integrated text-overlay generator
Languages		German, English, French, Spanish, Italian, Russian, Chinese
Interfaces		USB, data can be forwarded "wireless"; 8-PIN interface for probe connection; power supply: 12 V power supply unit
Power supply	primary	replaceable Li-Ion battery included
1 owor ouppiy	secondary	12 V power supply unit
	Video format	MPEG4 (.avi) (with time and date stamp)
Documentation	Image format	BMP (.bmp), JPEG (.jpg), PNG (.png) (with time and date stamp)
	Storage	internal memory 16 GB/USB (16 GB included)
Image analysis	Method	comparative, optical measurement
	Ergonomics	\pm 90° rotatable display or \pm 90° rotatable stand
	Dimensions (H x W)	187 mm x 129 mm, diagonal 104 mm
	Weight	1.28 kg
Other	Housing	robust PU with full rubber protection
data	Operating temperature (system)	-25 °C to +46 °C
	Storage temperature	-25 °C to +60 °C
	Humidity	max. 95% - non-condensing
	Protection class	IP54





ELTROTEC Full HD-HDMI Color Cameras

- For all rigid and flexible Eltrotec endoscopes
- Easy image transmission to analog monitor (TV set)
- No PC / software required
- 2 crosshairs can be displayed
- 8 DSP profiles freely configurable

Model	Endo CA1/3
Image sensor	1/2,8" CMOS
Resolution	1920 x 1080 pixels
Pixel size	2.8 μm
Color	yes
Images per second	25/50 or 30/60 switchable
White balance	auto / reset
Lens connection	C-Mount
Interface	HDMI
Power supply	12 VDC
Dimensions	40 x 40 x 45.8 mm
Weight	120 g
Part number	20962599





Identifying contamination



Burr inspection

Accessories	Part number
HDMI connection cable 3 m	20972624
Remote control	20972609
Power supply unit	20972608

Monitors

- Visualization of results
- Robust industrial monitors
- High color brilliance

Model Monitor 17" 1280x1024 Resolution (pixels) Color TFT/LCD Display element Viewing angle horizontal 160°, vertical 160° Screen diagonal 17", 43 cm Typ. brightness 250 cd/m² Contrast ratio 1000:1 PC inputs VGA Typ. reaction time 5 ms Video input Y/C, VGA, HDMI, Composite (FBAS) 12 VDC Power supply Housing color anthracite Housing material Aluminum 6 kg Weight Dimensions (incl. base) 416x398x49.5 mm CE Certifications Part number 20961887



ELTROTEC USB Cameras

- For all rigid and flexible Eltrotec endoscopes
- Connection to notebook
- Network-independent operation for mobile applications
- Software included

Model	Endo CU1/2" 2,3 MP	Endo CU 1/1,8" 5 MP	Endo CU 1/1,8" 5 MP
Part number	20962603	20962662	20962676
Image sensor	1/2" CMOS 1/1,8" CMOS		CMOS
Resolution	1936 x 1216 pixels	2472 x 2064 pixels	4000 x 3000 pixels
Pixel size	2.35 <i>µ</i> m	2.74 μm	1.85 <i>µ</i> m
Color	yes		
Exposure time (min max.)	0,023 - 2000 ms	0,009 - 2000 ms	0,040 - 609 ms
Images per second	166	75	33
White balance	yes		
Lens connection	C-Mount		
Interface	USB 3.0		
Power supply	USB cable		
Dimensions	29 x 29 x 29 mm (L x W x D)		
Weight	49 g	50 g	48 g
Operating temperature	0 °C to 55 °C, max. 80% relative humidity		
Storage temperature	-20 °C to 60 °C, max. 80 % relative humidity, non-condensing		
Protection class	IP30		
USB connection cables	20972300 / L: 3 m		
USB connection cable 3 m with angled connector	20972284		



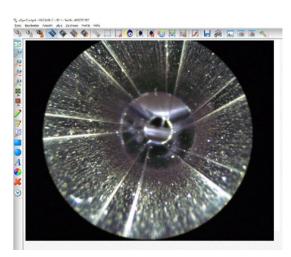
Endo CU1/2" 2,3 MP



Endo CU 1/1,8" 5 MP



Endo CU 1/1,8" 12 MP

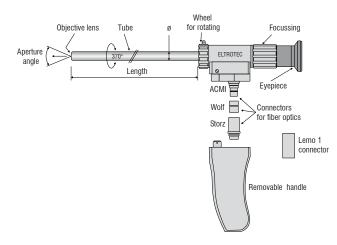


Software 20961601 + 10962299

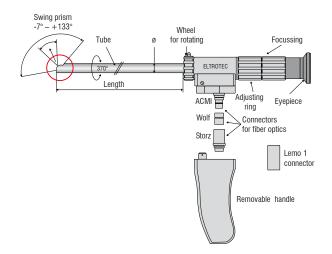


28



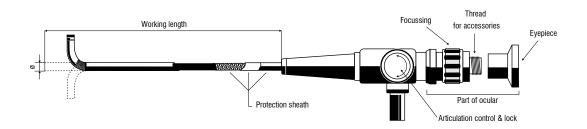


- The complete metal construction being composed of a stainless steel tube, main section, eyepiece and the handle from hardened, anodized aluminum ensure a long service life
- High quality and low maintenance due to precision mechanism



- Precisely coordinated components produce excellent focusing characteristics
- With swing prism endoscopes the prism is moved using a Bowden cable system for different direction views.

2 Components of Flexible Endoscopes

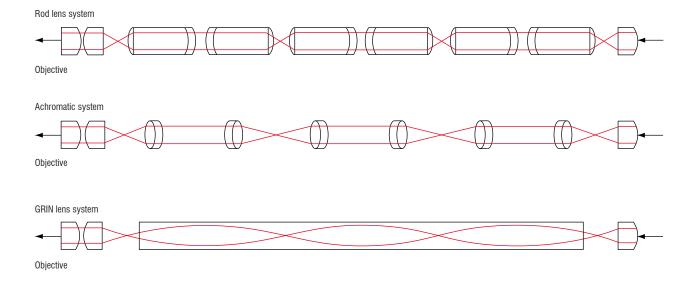


With flexible endoscopes, the fiber bundle comprises up to 30,000 individual fibers. Each fiber transmits one pixel from the lens to the eyepiece. Here the light points are combined to form the final image. In order to do this the fibers must have the same geometrical arrangement at the start and finish in order to ensure a distortion-free image. For an intensive and homogeneous illumination of the objects, glass fibers are arranged geometrically around the lens.



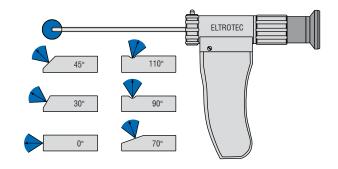
3 Optical Systems

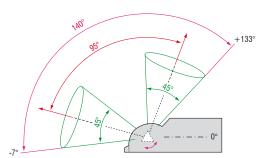
- Each endoscope includes special lens systems calculated by computer software
- Optimal optical values and the best image quality due to rod lenses, achromatic or mixed systems
- In order to compensate for the disadvantage of low light conduction at small diameters, rod-lens systems are used.
- With an outer diameter of 5.8 mm and higher, achromatic lens systems are used. As a result the glass components in the endoscope can be optimized in favor of greater durability while maintaining the same optical characteristics



4 Direction of View

- All endoscopes are available with different directions of view
- The direction of view is the deviation of the central ray from the axis of the optical system





- Using a swing prism, an individually adjustable direction of view from -7° to +133° (incl. aperture angle) is possible
- Total swivel range of 140°
- Forward and retrograde view possible.

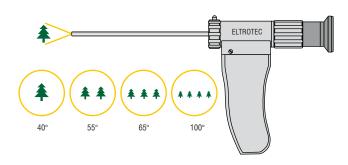
Technical Details

30

ELTROTEC Endoscopes

5 Aperture Angle

- Depending on the endoscope, different aperture angles are available
- Wide angles are achieved with both straight and deflected viewing directions

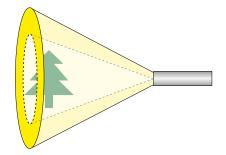


6 Illumination

- In order to generate bright images, the relationship between the glass fiber component and the diameter of the lens has been optimized which ensures the best possible illumination
- A universal connector for ACMI, Wolf, Storz or Lemo is included as standard
- Due to specially coated glass fibers, the light is transported without loss.

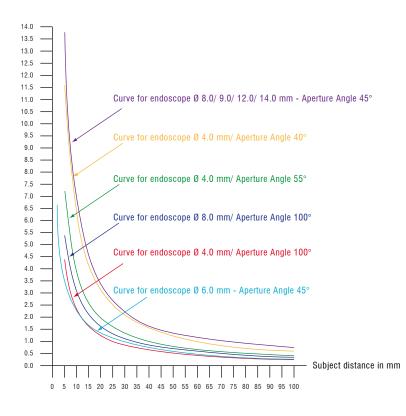
For warm light sources the following applies:

- Illumination is provided by an incandescent light source (halogen) at the lens head. The output of the incandescent light source depends on the diameter, the greater the diameter the greater the light source output (as standard 100 watts at a Ø of 25mm)
- Through the use of incandescent light sources it is possible to illuminate larger cavities than with glass fiber illumination
- Adjustment of brightness on the eyepiece tube, i.e. directly on the device without interrupting the inspection
- Small cavities or poor air circulation involve the risk of excessive heat development as a result of the light source output. In some cases damage to the endoscope can occur due to excessive illumination periods, or to the object due to low heat resistance.



7 Magnification

Due to the large depth of field of Eltrotec borescopes, the magnification factor can only be calculated when the distance to the object is known. The curves below illustrate the relationship between magnification factor and distance. The magnification is inversely proportional to the distance. This means that the magnification is twice as great at half the distance and vice versa.



Sensors and Systems from Micro-Epsilon



Sensors and systems for displacement, distance and position



Optical micrometers and fiber optics, measuring and test amplifiers



Sensors and measurement devices for non-contact temperature measurement



Color recognition sensors, LED analyzers and inline color spectrometers



Measuring and inspection systems for metal strips, plastics and rubber



Industrial endoscopes, light sources



MICRO-EPSILON Eltrotec GmbH Manfred-Wörner-Str. 101 | 73037 Göppingen | Germany Tel. +49 (0)7161 98872-300 · Fax+49 (0)7161 98872-303 eltrotec@micro-epsilon.de · **www.micro-epsilon.de**